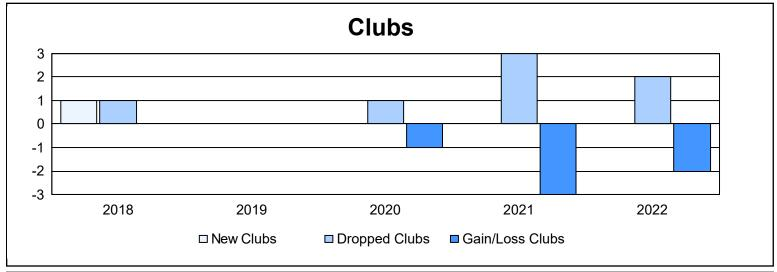
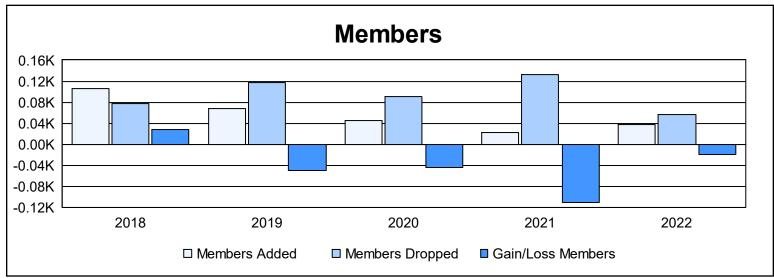
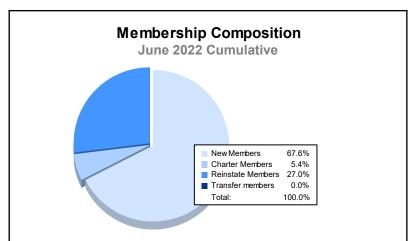
District 8 I

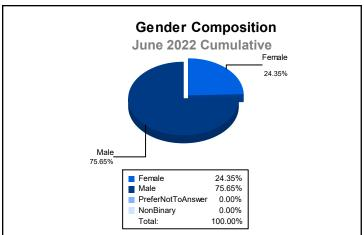
As of June 2022 Cumulative

Year	New Clubs	Dropped Clubs	Gain/ Loss Clubs	New Members	Charter Members	Reinstate Members	Transfer Members	Total Member Added	Total Members Dropped	Gain/ Loss Members
2017-2018	1	1	0	40	60	1	4	105	78	27
2018-2019	0	0	0	47	21	0	0	68	118	-50
2019-2020	0	1	-1	28	4	10	3	45	90	-45
2020-2021	0	3	-3	22	0	0	0	22	132	-110
2021-2022	0	2	-2	25	2	10	0	37	56	-19
Average	0	1	-1	32	17	4	1	55	95	-39









MBR0065 Page 2 of 2 8/10/2022 3:04:43PM